1805 Wisconsin

Conceptual Design

OGB Submission

April 2021



| | April 1, 2021 OGB Meeting Comments | Response |
|----|---|---|
| 1 | Concerns about Roof Deck Terrace | Roof Terrace has been removed, no occupied space on roof level. |
| 2 | Overall Building Height still too tall, explore reduction of height | Overall Building height has been reduced from 45'-8" to 44'-2" |
| 3 | Confirm 4th Floor Setbacks at 1700 Wisconsin for North, South, and East Facades | 4th Floor setbacks at 1700 Wisconsin are 10' for North, South, and East (Wisconsin) facades |
| 4 | 4th floor needs to be setback 12' on North, West, and South Facades measured to the cornice | 12' setback has been incorporated on all three sides |
| 5 | Flemish Bond option is preferred, explore more details at spandrel | Spandrel details have been incorporated including study options |
| 6 | Retail windows need to come down to the ground | Retail windows have been revised |
| 7 | Corner zipper brick detail is out of place, consider special shape brick | Building corner details have been revised |
| 8 | Greenery at 3rd floor roof feels off | Greenery has been modified |
| 9 | Delinieate outdoor occupied space on 4th floor plan | Outdoor terraces have been identified on plans |
| 10 | Dark Masonry at 4th floor in question | We prefer to maintain the dark masonry material, see detailed rendering |
| 11 | More 3D studies needed to understand the roof | 3D diagrams have been incorporated |
| 12 | Need to see apples to apples comparison of photo montage looking south on Wisconsin | See side by side comparison of photo montage |
| 13 | Define residential entrance on S street façade | Canopy added to residential entrance |





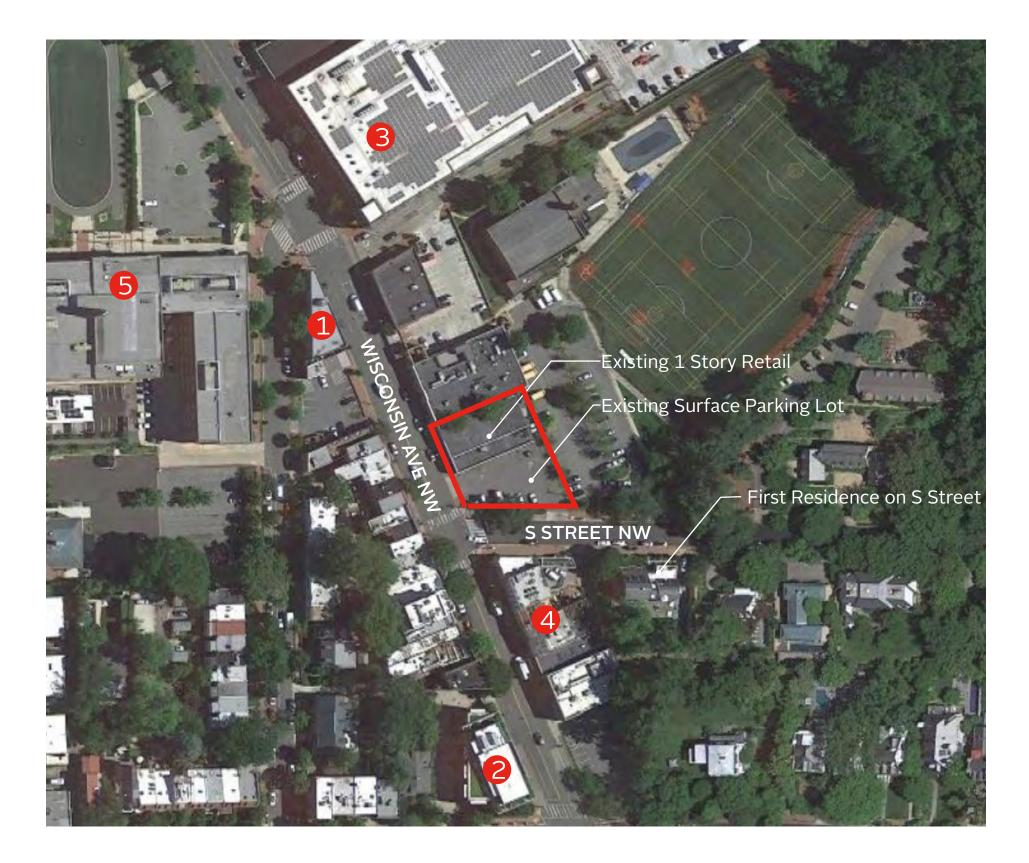








04





1834 Wisconsin



1700 Wisconsin



Safeway



Retail 1729 Wisconsin



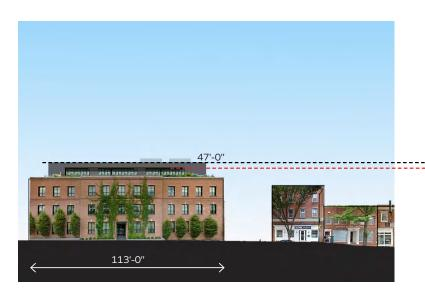
Hardy Middle School



Wisconsin Ave Elevation looking west



Wisconsin Ave Elevation looking east





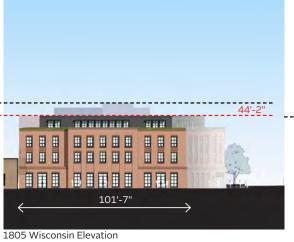


1805 Wisconsin Elevation

1700 Wisconsin Elevation Note: 4th Floor setbacks are 10' on Wisconsin and both sides 1805 Wisconsin Elevation

1834 Wisconsin Elevation









Safeway Elevation

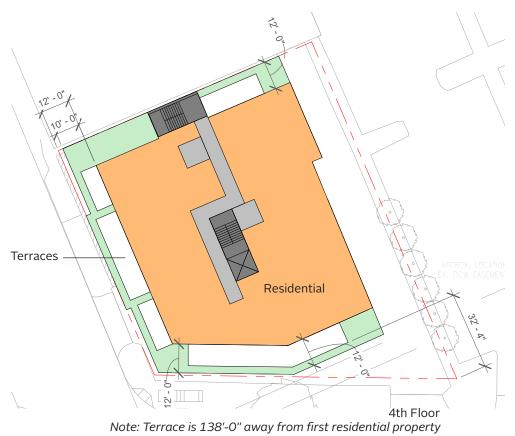
1805 Wisconsin Elevation

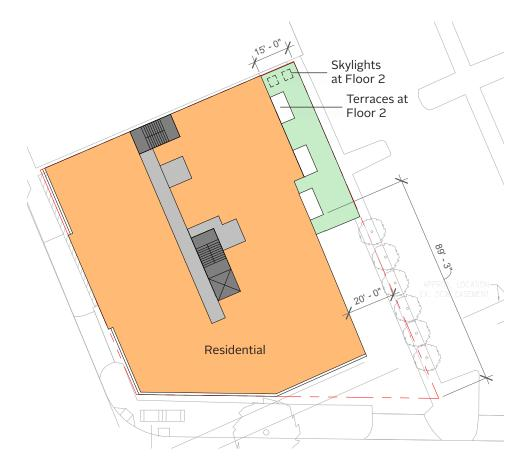
NOTE: ALL BUILDINGS HEIGHTS ARE MEASURED FROM THEIR MEASURING POINT, ASSUMED TO BE 0'-0". ALL BUILDINGS HAVE THE SAME O'-O" DATUM.



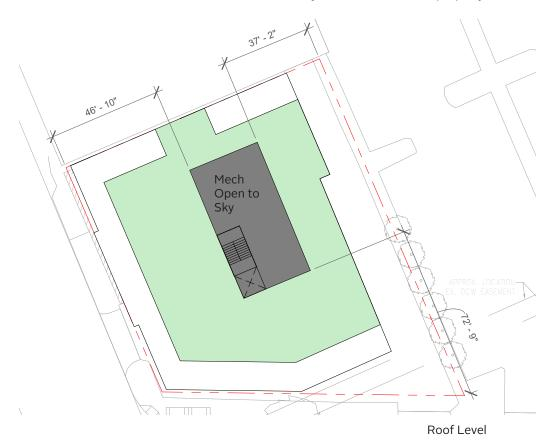




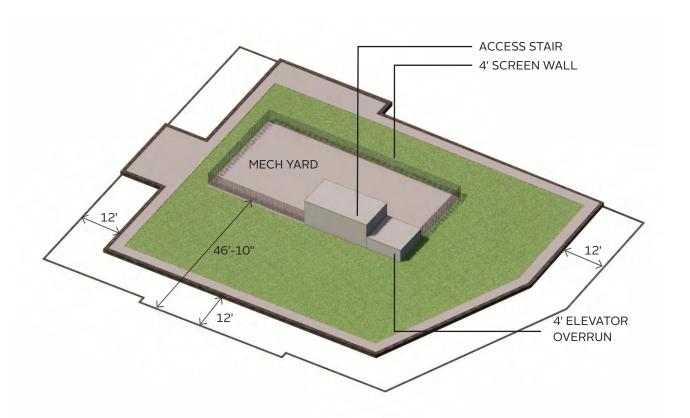


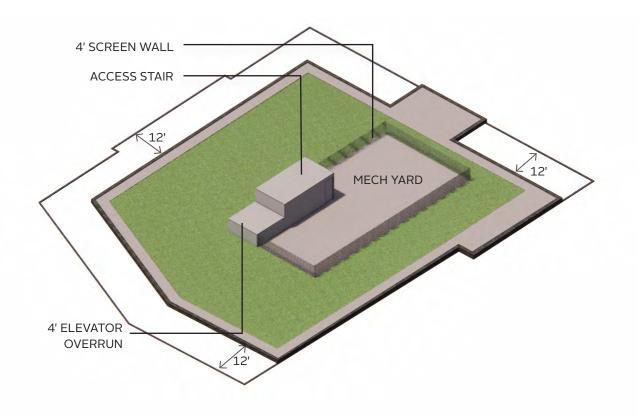


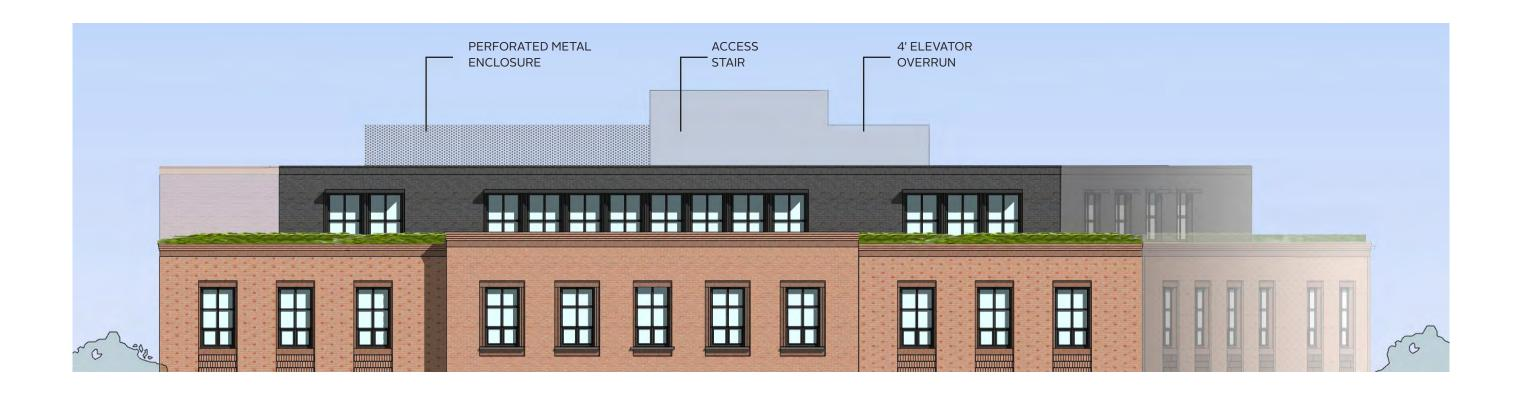
Floors 2-3 Note: Terrace is 188'-0" away from first residential property













WISCONSIN AVE ELEVATION



S STREET ELEVATION



EAST ELEVATION





NORTH ELEVATION























FEBRUARY 2021 SUBMISSION CURRENT DESIGN

